
SSPECTRONIK




8 Cleantech Loop #07-13/14/15/16 JTC Cleantech Three Singapore 637145

AT THE FRONT OF CLEANTECH THREE BUILDING:

- 1. For visitors, go straight and skip to step no. 9.
- 2. For deliveries, turn **Right** and go to step no. 3.

SSPECTRONIK








3. Turn **Left** to go down the slope.

4. Turn **Right** at the end of the slope.

5. Go straight until the end of the road.



6. At the end of the road, turn Right.



7. Go straight until you find "Loading Bay 4" on the **Left**.



8. Take the Lift to Level **7** and go to unit #**7**16.







9. If you drive, enter the visitors carpark.

10. Follow the signages and park near Lift Lobby B (yellow block)

11. Take the Lift to Level **7** and follow steps no. 17-20 below.







12. Alight at the Cleantech Three drop-off point.

13. Take the stairs, escalator or elevator up to Level 2.

14. On Level 2 foyer area, follow the sheltered walkway until you find Lift Lobby B.








15. Go into Lift Lobby B.

16. Take the Lift to Level 7.

17. Turn **Left** upon exiting the Lift on Level **7** and then turn **Right** at the open corridor.





18. Follow the walkway until you reach the end.

19. Turn **Right** and enter the corridor.

20. Spectronik HQ will be the first door on the **Right** (unit #**7**16).